New York State Community Action Association • www.nyscommunityaction.org

# portunities

239 Oneida Street Fulton, NY 13069 315.598.4717

#### **County Population:** 121,951

Population for whom poverty status is determined:

Overall

116.728

Population Under 18

27,162

Population 25 & Over

78,505

Population over 65

15.114

#### **Living In Poverty**

Individuals

17.9% 20,893

Children (Under 18)

25.0% 6,779

Adults 25+

12.9% 10,146

Senior Citizens 65+

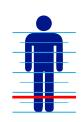
7.5% 1,126

#### **Oswego County**

Oswego County Opportunities, Inc.

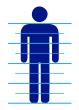
http://www.oco.org

#### Race & **Poverty**

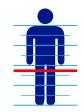


White

African American



Hispanic/Latino



17.9% (20,116)

**Data Not Available** 

38.1% (871)



# **Education** & Poverty

Adult Population 25+ - 78,505



**High School Diploma** 

41.9% (32,888)

**14.8% (4,854)** Living in Poverty Associate Degree

**28.5%** (22,351)

9.8% (2,200) Living in Poverty **Bachelors Degree** (Or higher)

**16.8%** (13,160)

2.9% (380) Living in Poverty



### Employment & Poverty

**Unemployment** 

Median Income

\$32,096

**Living Wage for** 

1 Adult, 1 Child Household \$42,063

**Median Income** w/High School Diploma \$27,457

> **Hourly Wage for** FMR, 2 BR **Apartment**

\$15.08

# Health



Unemployed



28.5%

Free/Reduced Lunch Program

Eligible Children 50%

## Gender & Poverty

\$34,706



Median Income

\$21.274

**Female Head of Household** w/children living in Povertv

**High School Diploma** Only

Median **Income** 

US Poverty Rate: 15.7% • NYS Poverty Rate: 15.6%